

CLASSIC PORTFOLIO

Wild Expeditions: Camp Hwange

ZIMBABWE

Updated: July 2024









GENERAL INFORMATION		NEED TO KNOW		
CLASSIFICATION	CLASSIC : Private camp. Open all year.	ELECTRICITY	220V mains off solar power.	
LAND RELATIONSHIP	Private concession within Hwange National Park.	WI-FI & MOBILE SIGNAL	Limited Wi-Fi in main area. Limited mobile signal.	
	Established in 2010 by a prominent Zimbabwean guide, Camp Hwange is strategically positioned between rugged mopane woodlands and sandy soil teak forests. Aside	CREDIT CARDS	X	
OVERVIEW	from fantastic game viewing, especially in the drier months from April through to November, it offers an excellent guided experience with a strong emphasis on walking and tracking.	SECURITY	Unfenced.	
IMPACT OF YOUR STAY	LOW <u>MEDIUM</u> HIGH VERY HIGH Camp Hwange collaborates with research organizations and partners with an educational and community project just outside of Victoria Falls. Each guest pays a	MAKE AN IMPACT	Wild Expeditions assists with conservation and community projects focused on human-wildlife conflict and education.	
ACCESS	daily Conservation & Park Fee. CCESS Victoria Falls (VFA) International Airport - Scheduled charter flights to Camp Hwange's private airstrip (Shumba Airstrip), followed by 15-minute game drive to camp. Enquire for road access.	GYM / KEEP FIT	Through daily activities.	
		SPA	Х	
САМР	Camp Hwange – 8 chalets, including a 2 bedroom family unit, on a per person per night rate	FOOD & WINE	Fully inclusive: all meals, & local drinks. No Halaal / No Kosher.	
CHILDREN	Children 8+ years. Families with kids aged 8–12 are required to book a private vehicle.	OTHER FACILITIES	Main area pool, waterhole and log pile hides, library and museum.	
HEALTH	Malaria area - seek advice from a health professional.	ACTIVITIES	Daily morning, afternoon, and evening game drives, walking safaris.	

WEATHER

Camp Hwange has incredible game viewing, especially in the dry season (between April and October) with large herds of elephants, buffalo, giraffe, sable and zebra, plus consistent sightings of the resident lion prides. This is also the best time to get out on foot and explore the mega-fauna with expert guides. During summer, days can get hot, but it's nothing a wet kikoi and ice-cold drink can't solve.

JANUARY – MARCH 19 – 30 °C | 66 – 86 °F The wettest months, generally with afternoon showers, but otherwise sunny, hot days.

APRIL – JUNE 11 – 29 °C | 52 – 84 °F Cooler temperatures arrive

Cooler temperatures arrive as the rains cease. Layers are needed for cool mornings and nights. This is the start of the peak wildlife viewing in the dry season.

JULY – SEPTEMBER 10 – 33 °C | 50 – 91 °F

A continuation of superb game viewing with the dry conditions. The temps begin to increase in August, but the nights and mornings remain chilly. Fabulous time of year for walking safaris.

OCTOBER – DECEMBER 19 - 35 °C | 66 - 95 °FThe first rains tend to arrive late Oct – early Nov as the temperatures increase. The welcome rain breathes life to the

vegetation as well as signals many species to give birth.

CAMP HWANGE

TENTED CHALETS WITH THATCH ROOFS – CHILDREN ALL AGES

# CHALETS	8 Chalets (1 x 2-bedroom family Chalet) Max 16 adults, 2 kids	POOL	√ (main area)	
EXTRA BEDS	√ Max 1	IN-ROOM WIFI	Х	
TWIN BEDS	\checkmark All suites	MINI BAR	Х	
BATHROOM	En-suite	AIR CON	Х	
SHOWER	\checkmark	FAN	√ Ceiling fan	
BATH	Х	MOZZIE NET	\checkmark	
HAIRDRYER	Х	LAUNDRY	\checkmark Included	
ROOM SAFE	\checkmark	DISABLED	Х	





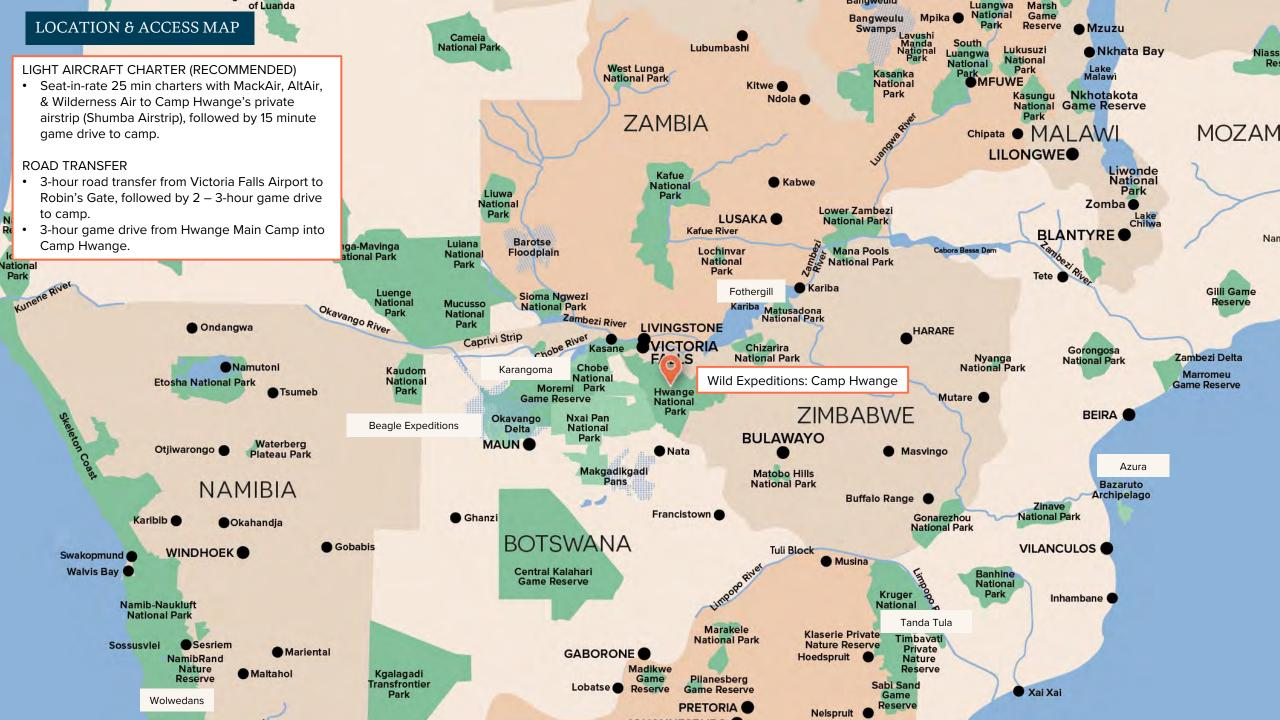


ACTIVITIES & EXPERIENCES

GAME DRIVES	Twice daily, whole day, and night drives. Guide plus optional tracker. Off roading for key sightings. Max 6 guests per vehicle. Guests 8+ years.
GUIDED WALKS	1 armed professional safari guide, plus tracker. Max 6 guests per walk. Guests 12+ years.
PRIVATE VEHICLES	Required for families with kids aged 8 – 12. Booked in advance.
BIRD WATCHING	ldeal on game drive as well as from camp overlooking the water hole.
RHINO TRACKING	Minimum age 12 years old. Booked in advance. Private vehicle required.
LOGPILE HIDES	Overlooking waterhole. Only accessible by vehicle.




WILDLIFE SIGHTINGS	HDIH	MEDIUM	ΓΟΜ	DOES NOT OCCUR HERE
LION	\checkmark			
LEOPARD		\checkmark		
СНЕЕТАН		\checkmark		
ELEPHANT	\checkmark			
RHINO – WHITE & BLACK			W&B	
BUFFALO	\checkmark			
GIRAFFE	\checkmark			
ZEBRA	\checkmark			
HIPPO	\checkmark			
CROCODILE				Х
WILD DOG		\checkmark		
HYENA - SPOTTED	\checkmark			
AARDVARK			\checkmark	
MIGRATION				Х
GENERAL ANTELOPE SPECIES	\checkmark			
VARIETY OF BIRD LIFE	\checkmark			
SPECIAL SIGHTING FOR THIS AREA	Sable, Roan, Eland, Serval, Kori Bustard, Martial Eagle			
OTHER	Exceptional dry season game viewing, with huge herds of elephant, buffalo, and zebra. This attracts the lion prides, leading to amazing predator – prey interactions.			


















WILD EXPEDITIONS CAMP HWANGE	CAMP HWANGE	
CLASSICS CLASSIFICATION	CLASSIC	
IMPACT OF EACH GUEST STAY	MEDIUM	
CHILDREN – MINIMUM AGE	8+	
FAMILY ROOMS	\checkmark	
EXCLUSIVE CAMP / VILLAS	X	
HONEYMOON OFFER	Х	
LAND SAFARI	\checkmark	
WATER SAFARI	Х	
SPECIAL ACTIVITIES	LOGPILE HIDES BLACK RHINO TRACKING	
GET INVOLVED – CONSERVATION	Х	
GET INVOLVED - COMMUNITIES	Х	
EXPEDITION TRIPS	Х	
WELLNESS & MASSAGE	Х	

CLASSIC CLASSIFICATIONS:

P – Premier: These camps/lodges feature luxurious amenities and are priced at a higher tier.
C – Classic: These camps/lodges offer a more down-to-earth experience and are priced at a mid-level rate.

E – Expedition: These experiences are best suited for small groups or trips led by private guides.

IMPACT OF EACH GUEST STAY:

L – Low

M – Medium

H – High

VH – Very High

Based on the following 4 considerations we look at the positive impact that each guest is making by staying here:

- Transferability: What percentage of the daily rates is allocated to conservation and community initiatives?
- Removability: What impact would arise if the property were absent? Are there alternative lodges in the vicinity that continue to make positive contributions?
- Responsibility: To what extent does the property handle management privately, and how much is overseen as a concession under a collaborative arrangement?
- Fragility: How vulnerable is the surrounding environment and community?

WWW.WILD-EXPEDITIONS.AFRICA

wea.res@wild-expeditions.africa

WWW.CLASSIC-PORTFOLIO.COM

The Classics website has more detailed information, images, live availability and rates, together with our comprehensive Crib Sheet. BOOKINGS: stitch@classic-portfolio.com SUPPORT: info@classic-portfolio.com

CLASSIC PORTFOLIO